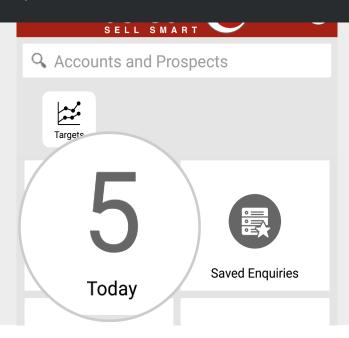
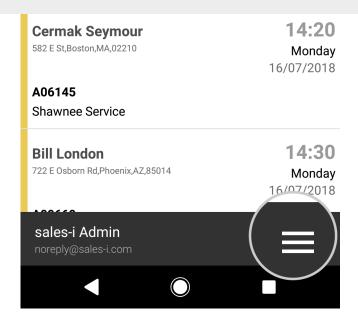


HOW TO... SEE AND EDIT YOUR TEAM MEMBERS' MYCALLS ON YOUR ANDROID DEVICE

Power Users are able to access and edit their team members' MyCalls on their Android devices. helping them manage and keep visabilty whilst out on the road.

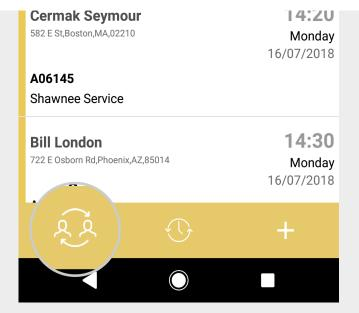
Prom the Home page tap **Today** to access your calls for the day and the rest of your diary.

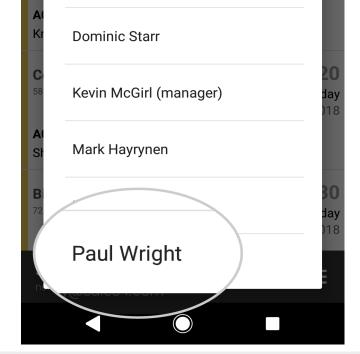




To see one of your team members' calls for the day, tap on the **three lines icon** next to your name at the bottom of the screen.

Next, tap on the switch person icon.





Next, tap on the name of the user whose MyCalls you would like to view.

05 Once loaded, you will see your requested team members' MyCalls.

You can tap on one to view, edit, rearrange and archive these calls just as you would if they were your own calls.

Please note: You will continue to see your team members' calls until you select to see your own once more.

To return to your call list for the day, follow steps 2 to 4 once more but select your own name at step 3.

C02160 FAIRWAYS CARE LTD	03/08/2018
D A BLACKWELL 57 GREEN LANES,PRESTATYN,DENBIGHSHIRE,LL19 7BH	12:30 Friday 03/08/2018
C00741 D A BLACKWELL	
Alvin Smith 85 WIGAN ROAD,EUXTON,CHORLEY,LANCS,PR7 6JU	12:40 Friday 03/08/2018
C00567 AKA CONSTRUCTION	
Ms Louisa Dunn	12:50
Paul Wright	=

VISIT OUR SUPPORT SITE

Don't forget to visit our support site online to view sales-i how to's, tips, tricks and best practices.

https://support.sales-i.com