

HOW TO ADD A PROSPECT

Adding a potential customer to sales-I is the perfect way to ensure you track any and all conversations you're having with them and set you up for future success when you win their custom.

1 Click Accounts.





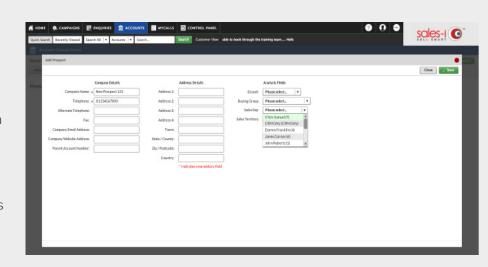
1 Click Add New Prospect.

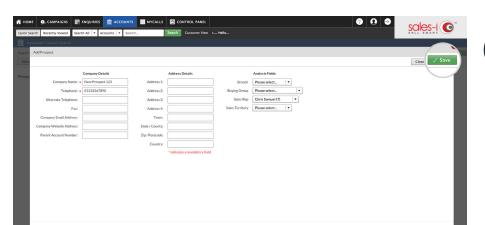
Top tip: It's a good idea to search for this prospect first to check they don't exist on sales-I already.

03 Fill in the necessary details (these can be edited at a later date).

Mandatory fields are indicated with an * asterisk.

Note: if you are restricted by Sales Rep code – make sure you add this prospect to your own code.



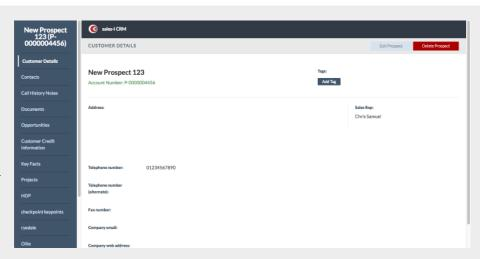


O4 Click Save.

A new browser tab will open showing this new prospect's Record Card.

From here you can make a note of your calls/conversations with this prospect.

Visit https://support.sales-i.com/how-to-add-a-note/ for our guide on how to do this.



	Company Details	Address Details		Analysis Fields	
Company Name: •	Oddbins Address 1:	Tower Lane	Branch	Please select v	
Telephone: •	Address 2:	Nickle Street	Buying Group	Please select	
Alternate Telephone:	Address 3:	Hampshire	Sales Rep	Please select v	
Fasc	Address 4:		Sales Territory	Please select ▼	
Company Email Address:	Towns				
Company Website Address:	State / County:				
Parent Account Number:	Zp/Postcode: •	HM142FA			
	Country:	United Kingdom			
		*Indicates a mandatory field			
Convert a Prospect to a Customer					
If you wish to convert a prospect to a coadcomer, the sace the Search box to find the Coadcomer Account Number. Then highlight the account rumber and click Convert. This will be analyze and notes to did existence account, it will also consider a like in this United Prospects section of the coadcomer account, it will be analyzed.					
prospects CRM.					
123 Search					
Account Number			Customer Name		Date Created
12345			depot		FriMay 1 15:43:13 GMT+0100 2009
C00123			ASTON HALL NURSING HOME		Fri Sep 5 11:06:45 GMT+0100 2008
C01123			BRYNGWYN ELECTRICAL		Fri Sep 5 11:06:45 GMT+0100 2008
C01230			AWEVANS		Fri Sep 5 11:06:45 CMT+0100 2008
C01232			ABENNION		Fri Sep 5 11:06:45 GMT+0100 2008
C01232			ELBROOKMAN		FriSep 5 11:06:45 GMT+0100 2008
Convert					

When this customer starts spending with you, they will appear as a customer in sales-I.

Your power user can merge the prospect with the customer to ensure none of your hard work, time and effort are lost.

Visit https://support.sales-i.com/how-to-convert-a-prospect-to-a-customer/ for our guide on how to do this.

VISIT OUR SUPPORT SITE

Don't forget to visit our support site online to view sales-i how to's, tips, tricks and best practices.

https://support.sales-i.com