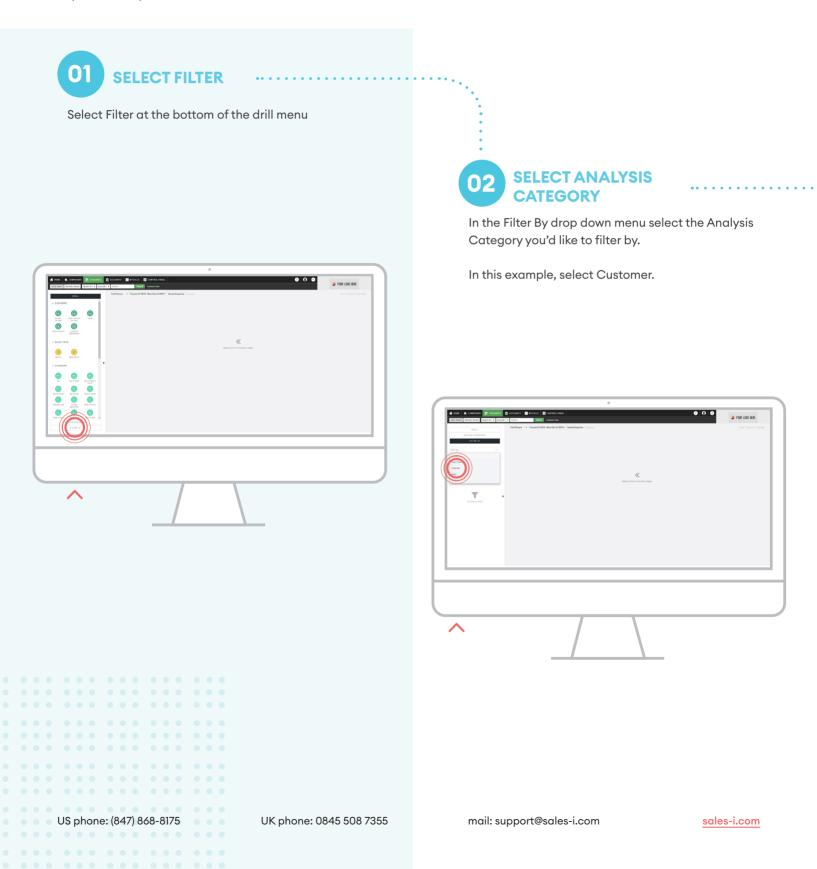


## How To Add Additional Filters To An Enquiry

Desktop

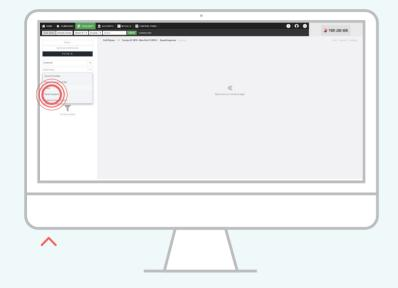
Adding filters allows you customize your enquiry report to only show or exclude certain accounts, transactions, products, or any other analysis field.





In the select Filter drop down menu select the field within the category you would like to filter by.

In this example, select Parent Accounts.

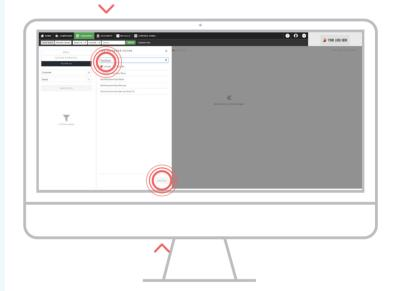


## 04 ADD FILTER

Search for the account by name, or scroll through the list selecting the items to filter.

Additionally, select if your chosen items are 'Included' (show only those selections), or 'Excluded' (show everything except the selected items).

When all items are selected, click Add Filter at the bottom.

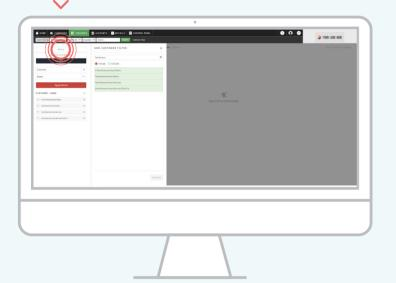


05 DRILL

Once all Filtered items have been added, click Drill to begin building your enquiry.



Select the Enquiry bubble to view sales data and an enquiry report.



Kenteren Garran Garr	and the second s	
With the second seco		
71,518-a		